

## Microprocessors and Microsystems



journal homepage: www.elsevier.com/locate/micpro

# Big data application in exchange rate financial prediction platform based on FPGA and human-computer interaction



### Ping Huang

School of Economics & Trade, Hunan University, Changsha, Hunan, 410079, China

ARTICLE INFO	A B S T R A C T
<i>Keywords:</i> Exchange rate Financial prediction platform Programmable gate array	A prediction is a statement about the financial market. The financial market prediction may lack sufficient reasons or any good stock market analysis. The financial prediction may be correct or inaccurate on any given occasion, or average, Model-based or information. The financial prediction is made by various methods, including hundreds of economic evaluation and test systems, which are Observable in the gate array. The Digital signal processing system and IoT (Internet of thing) for exchange rate finical prediction platform in the previous method is difficulty in lower investment to reduce inflation and false value setting. The proposed method is based on Programmable Gate and learning for finical predictability resulting from competitive pressure and investors learning. The machine approaches for predicting the mean, variance, and probability distribution of asset returns. Programmable Gate Array covers how to evaluate financial forecasts, which leads to data mining concerns, taking into account the possibility that numerous forecast models are being considered.

### 1. Introduction

Financial prediction platforms are usually resolved shortly. All exchange rate estimates should focus on cash denominated in the liquid currencies involved in international transactions. Machine learning assesses the risks and benefits associated with the international business environment for foreign exchange rate estimates. The value of the variable value used for future value or estimation refers to the overvalued value. The data constructed using a set of data selected by Expected Expectations. There are two pure methods for estimating foreign exchange rates based on the information used in the forecast. Practitioners use structured models to produce equilibrium exchange rates. The equilibrium exchange rate can be used to estimate or generate buy/sell signals. Signals can generate buying and selling and significant difference between the expected reversal and the expected reversal rate based on the model and the exchange rate observed by the market each time. A significant difference, the learner should deduct the price if they are different or higher. The decision between the risk overdue exchange rate and the actual interest rate is risk premium. If the practitioner decides that there is a difference due to a wrong decision, a buy or sell signal is generated.

Fig. 1 describes the estimated duration is used to select when to estimate the parameters of the model. Suppose networks are interested in taking a step forward and a one-step forecast made during this period not a "real opportunity". These one-step-advance hints are only with values. The Programmable corresponding assessment error and validity duration data are not used in model and parameter estimation. During this period, the one-step reference the "real opportunity", often referred to as blackouts. These are predictions, and their error statistics are typically forward-looking errors. The appraisal uses this verification step's results to determine if the selected model can be used to create models accidentally. Money is a significant and decisive factor in our daily lives. The money virtually, the country and its people began to invest in many businesses when investing started investing in other countries and stocks that relied mainly on exchange rates.

Gate Array based financial market conditions (i.e., the financial market's ups and downs) and plan and investment. One of the most important financial markets decision-makers is the exchange rate, also known as the exchange rate. Due to its volatile and unpredictable nature, the trading market is challenging to predict globally. Therefore, estimating foreign exchange rates is very important in the financial sector. By assessing the impact of exchange rates, the vulnerability of

https://doi.org/10.1016/j.micpro.2020.103626

E-mail address: xiaoyuan20072008@163.com.

Received 16 November 2020; Received in revised form 4 December 2020; Accepted 9 December 2020 Available online 10 December 2020 0141-9331/© 2020 Elsevier B.V. All rights reserved.

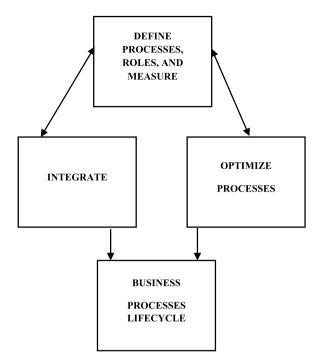


Fig. 1. Block diagram of Exchange Rate Financial Platform.

trade and investment provides a sensitive international trade and, most importantly, brings significant benefits to investors.

Finical exchange rates with acceptable accuracy in a volatile market environment have become an important issue. Exchange rates significantly affect financial decisions and participant behavior. Adding large amounts of data and estimating accurate and useful conversion rates is a challenging task due to rapid dynamic data changes. The machine learning method for linear regression estimation of dynamic currency exchange rates and Intelligent Exchange Rate Prediction System gather real-time exchange rate information and estimate the inefficient calculation time of future exchange rates. This system can process large amounts of historical and dynamic data more efficiently and accurately. Field application in economics, where exchange rate estimation is widely sought, is at the enormous gains it can make data.

However, the forecast is uncertain, which could lead to severe losses. The machine learning method field proposes an intelligent calculation of model time series data. Many competitions have introduced new hybrid models, state-based state-of-the-art models, neural networks, support vector machines, and real language blur rules. In economics, the area of challenge most closely related when trying to simulate a time series cannot predict traditional mathematical models and depends on a large number of input parameters.

Financial forecasting is often challenging, and the article focuses on some issues and solutions. Reference development requires inappropriate experimentation: data is an estimation algorithm, matching preprocessing, selection and trading models, evaluation and tuning, to gain minutes, but it takes some time. Experimentation does not have a proven solution, so it is necessary, but others' experience may fail and accelerate development. The idea of financial assessment (and acquired wealth) has been tried countless times and is fascinating. In a highly competitive environment, wanting more than average results requires more insight and maturity than average. The reported successful system is a standard method, while the neural network is a plug-in hybrid system and customized, where relatively primitive data usually fail.

### 2. Related work

The decision is the basis for decisions and rules. It raises warnings to

achieve goals and directions, thus providing options for decision making while at the same time providing direction recognition and differentiation [1]. The merging relationship is limited by the level of coordination between the dual system, the economic innovation process system and the ecosystem, making it difficult to determine future development trends [2] accurately. On the other hand, if the economy is subject to considerable changes, fluctuations, or statistical data, the sample size is small due to the statistical data in this study, so the analysis is based on conventional estimation models, time series forecasting and the multiple regression forecasting gray forecast model, the larger the deviation, the fewer data [3].

Currently, dynamic models for predicting financial crises are proposed to predict the accuracy of existing models. As time goes on, the financial climate will always show a new financial crisis for the company [4]. As far as the financial crisis is concerned, there are two types of new financial data changes. The first change is the feature distribution, which is a virtual concept drift of financial data. As the financial crisis and health goals change, data distribution will gradually become new financial data [5]. The second change posterior distribution and the actual concept of financial data are diverted. The financial crisis and the notion of a health goal have changed. If any concept drift occurs, keep in mind that the current classification is outdated and less accurate [6]. Therefore, it is necessary to reverse the financial crisis to update the model. Stock prediction is a critical issue in academic and financial research. To solve this problem, technology is often involved [7]. A model attendance model is established, which analyzes and finds the correlation between news content and stock prices and then estimates future prices. Depending on the impact on stock prices, all articles will be marked positive or negative [8].

By analyzing the main factors, eight common factors are obtained as features and will look at whether net profit growth is the last some percentage of the target. Therefore, these characteristics play an essential role in whether the net profit growth rate has been in the recent some percentage [9]. Analysis of the main factors of data acquisition for processed models. Hence the data is constant, and however, the decision tree algorithm does not maintain regular data continuity [10]. The characteristic of the data should be divided into different categories for domain processing. In other words, the decision tree finds the split point of the attribute based on the split criterion. The data by split point. Since target data is not an isolated feature, the processing is not required [11].

An early warning analysis model of the financial crisis in various industries. Each industry has its business characteristics, so many, therefore, the need to create a financial crisis in different industries, reduce financial data between different industries and compare early warning patterns in financial data differences [12]. Second, some qualitative factors need to be considered, and an early warning pattern of future financial crises can also be realized. Relay on non-financial indicators [13]. An early warning model for a future financial crisis should be able to identify the authenticity of the organization's financial data. Finally, the future financial crisis warning model should have some degree of self-learning capability [14,15]. The economic and social problems associated with corporate financial difficulties have prompted the search for better theoretical understanding and ability attendees [16, 17]. For the current difficult financial forecasting issues, the research mainly focuses on comprehensive practice to create robust models. Classic pattern recognition application structure. Combine the most common methods; the method is parallel and series [18,19]. The appropriate fusion method to provide the best system decision is a single classification output correlation. Specifically, there is a problem with classification to solve the entrance margin value. This method builds a two-tier classification system that minimizes margin value problems by improving estimation accuracy [20].

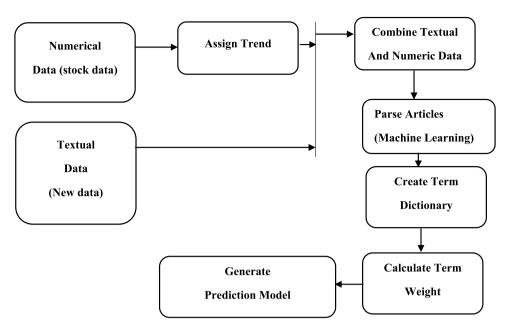


Fig. 2. Block diagram of Financial Prediction based Machine learning.

# 3. Materials and method for exchange rate financial prediction platform based on machine learning

Financial forecasting is a planning process in which the company's future management is related to the economy, technology, competition, and social environment that the company management expects. Plan planning always includes strategies and actions to achieve short-term, medium-term and long-term results. Machine learning is financial regulation, including reference financial statements (format reports) and various operating budgets. For a financial assessment, there are three main methods. They are official financial statements, cash budgets and operating budgets. Official statements estimate financial statements that reflect the company's asset assets, Future performance and funding requirements.

A cash budget is a detailed indication of the specific cash events in and out of the organization. Operating Budgets Detailed references to departmental revenue and expenditure models. Machine learning is generating an official statement of affiliates of preform statements and cash flow statements; you can fully understand the company's future financial position. These statements will be expanded in the future, including revenue statements and balance sheets. The Professional Operation Manual (P&L) refers to the Operation Plan of the business. In general, the official balance sheet reflects the company's financial position at the time of selection and reflects the cumulative impact of future decisions. Machine learning is an easy quote to highlight insights through the account, account, results from outsourced results, and future activity conditions and highlight the third report, showing the report's expected capital inflows. The various funds are expected to

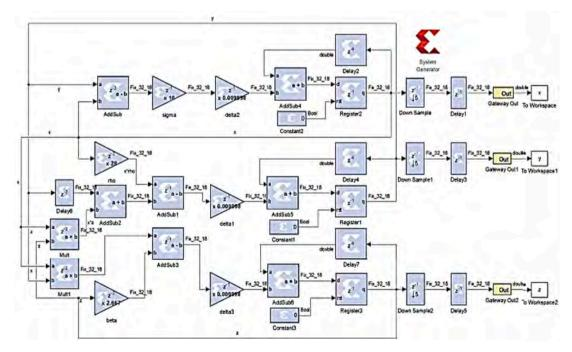


Fig. 3. Financial Predication Platform based on gate array.

change over the forecast period.

Fig. 2 describes the financial forecast as a company's quote, its progress, or what it can do in the future. As we will see later, there are three primary financial statements for reference financing. Here, mention whether it is necessary for future forecasts and forecast financial reports and whether to understand the created model's differences. In the latter case, remember to estimate the central part of the profit estimate. For all businesses, the current financial situation carries a lot of weight for its health and guarantees investors who will meet the business. Profit management and expense calculations brought about by adequately initiating this process can examine the firm's future income and expenses.

Historical forecasting uses this data to analyze your historical financial statements and to predict future growth. Machine learningbased company's income statement, balance sheet and cash flow statement. From these documents, as the business has been growing over the past few years, it looks like the above and can determine what projections are being made for the coming year. The advantage of this method is that it is straightforward and does not require much professional knowledge. However, one of its shortcomings is that, both temporarily and methodically, historical references are not put into the broad market and competitive accounts. Therefore, it is incorrect when looking for investor book returns.

# 3.1. FPGA (Field Programmable Gate Arrays) based on financial prediction platform

Research-based forecasts go beyond your historical financial statements. Forecasts based on research are beyond the performance of the entire industry. Besides, find out the predictions of competitors and compare them with them. Besides, a financial advisor is a factor of industry growth-new consumer trends. Technological changes and their impact on future growth and other factors that may affect the entire industry. For example, if your business belongs to the telecommunications industry, the financial forecast based on the researched market size will consider factors, market share, new trends, and the forecasted revenue of competitors because this is a more straightforward method to attract investors and lenders and forecast growth separately, based on research forecasts and quotes.

Programmable Gate Array based financial forecasting, companies examine their current financial situation and use this information to prepare for future performances. Therefore, the purpose of prediction is to make the future's performance available in the bigger picture. Based on these, the company can estimate calls. Programmable Gate Array is based on financial modeling, and the company needs to make forecasts based on various financial statements. When it comes to business and financial forecasting, the firm focuses on costs for estimating future earnings and profit estimates. The programmable gate array correct input from the person responsible for the accounting agency is completed correctly, the financial forecast for your business will be applied to the income statement, balance sheet and other business indications along with the cash outflow.

Fig. 3 gives the estimating programmable gate array-based financial statements is essential for several reasons. It includes plans and information for company investors. The easiest way to estimate the income statement and balance sheet is the sales method percentage. An additional advantage of this method is that less data is required for estimation. This method allows us to know the level of sales you already have. The top-down approach is based on macroeconomic variables and the state of the industry as a whole. These estimates are converted into sales forecasts and sales targets for each segment or product across the company. For the following approach, we determine the demand and price estimates for each product through discussions with customers and combine them to calculate sales forecasts across the company.

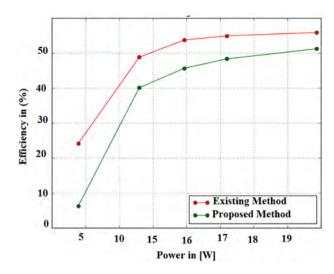


Fig. 4. Efficiency analysis of Financial Prediction.

Table 1	
Exchange Rate Financial Prediction Plat	form Based On Machine Learning.

	Number of Products (Per unit $= 1$ )	Number of shares (Per unit $= 1$ )
Gross Margin	380	860
Net Income before	110	536
Net assets per share	116	152
Divided per share	12	13

### 4. Result and discussion financial prediction platform

A few significant exceptions, you can estimate the balance sheet as an income statement. For products that fluctuate directly with sales, our formula will be the same as we have already seen and below, we will explain how to deal with other products. Future relationships are based on past relationships and existing historical information. When these relationships change, the predictions are not exactly right. Due to uncertainty, some predictions are incorrect in different situations, so development should be considered. The probability of reaching each situation and the estimated estimate. The longer the plan, the less accurate the forecast. If you need to increase the reliability of the forecast, you should consider reducing the planning cycle. The planning cycle depends on how often you need to evaluate existing plans. It depends on sales stability, business losses, and financial position. Estimating large, interconnected projects is more accurate than estimating the number of specific projects. If a large number of items are held together, the errors in the group are eliminated. For example, general financial forecasts are more accurate than specific industry forecasts.

Fig. 4 gives the latest financial plan, uses Excel to create long-term forecasting plans and Uses appropriate models to develop more agile strategies. The Excel data for Manager can apply the full framework for long-term financial forecasting in a way that allows access to risk and uncertainty forecasts, sensitivity analysis, Monte Carlo simulation and practically learning more about financial forecasting, analysis and modeling. Help finance professionals to incorporate uncertainty into the planning and budgeting process. This book provides a comprehensive introduction to the Financial Statement Simulation Model, provides concise and clear implementation steps, and provides a step-by-step guide to the overall assessment plan development process. The Supporting Website provides readers with a complete operating model customized to generate financial indications or other critical financial indicators and easily applicable tools to make a significant decision. P. Huang

## Table 2

Financial Prediction Platform.

Particulars	Growth of shares (Per unit $= 1$	Efficiency in Percentages (%)
Sales	1048	49
Selling Express	277	52
Non–operating express	29	51

Offers and Following the recent financial crisis

Table 1 describes the More aggressive strategies applied to a more accurate number of shares and the number of products. Financial Prediction program manager, sensitivity analysis and financial forecasts use for master analysis, and use appropriate models to develop long-term forecasts. Planning has become critical to modern financial planning, and modeling involves financial experts' uncertainty in their planning and budgeting process.

Table 2: Programmable Gate Array provides complete modeling for long-term profit forecasting in a practical and easy-to-use way. Readers will learn their tools, techniques, and special considerations to improve accuracy, smooth workflows, improve financial strategies and develop more effective analysis processes. The machine learning is quickly customized to provide readers with appropriate tools and develop a series of financial forecasts and other key financial indicators to facilitate effective decision-making.

Financial prediction, analysis and modeling are comprehensive guidelines for current economic policies. Financial prediction, analysis and modeling are possible with financial experts (including the uncertainty of their plans and budgets). The process of providing a completer value for long-term income indications in an accessible way. Programmable Gate Array concise implementation instructions through a stepby-step overall assessment planning process. The accompanying website can provide readers with a sufficient basis for making quick decisions and using appropriate tools to promote the recent financial crisis's consequences and provide financial hints and other critical financial indicators. Fig. 5 describes the customization for development and provides a complete operating model requiring experienced financial modeling.

This machine learning is based on acquired knowledge, strong understanding and solutions, rule analysis and problems. Financial

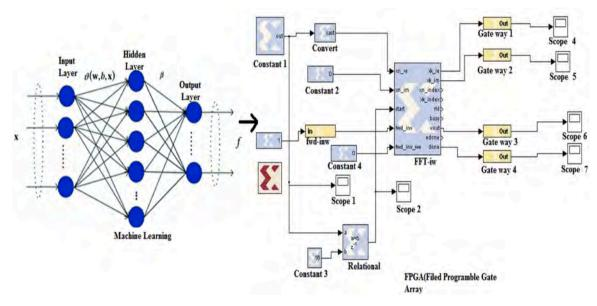


Fig. 5. Circuit Diagram of Exchange Rate Financial Prediction Platform.

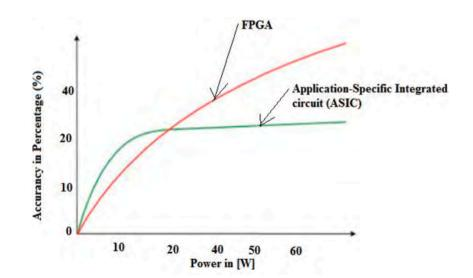


Fig. 6. Analysis of accuracy based on financial predication.

prediction in the context of economic standards, tools and posts methods. Programmable Gate Array ones that are useful for technology development. Using quantitative and qualitative methods, trigonometry functions for complexity in the stock market, decide to use multiple methods for the results. Forecasting based finical often involve welldefined risk functions that lead to optimization problems, diversification of averages and maximum expectations from investors' trading tools with efficiency. Machine learning involves estimating the instantaneous or specific probability distribution of the distribution. Fig. 6 describes the practical functions. It is now a general evaluation of the adopted financial measures such as investment strategy based on a series of equivalent returns and forecasts of determination to achieve utility forecast performance.

### 5. Conclusion

Financial prediction is changing, just like any other financial activity. For flexibility, the future outlook of an organization establishment is essential. Still, the long-term indication is that it is possible to reduce the use of small protrusions while at the same time rapidly changing and growing small and medium-sized high-growth firms. Programmable Gate Array includes long-term plans that undermine the continued role of short-term financial markets in guiding large companies' executives. Machine learning startups and small and medium-sized technology companies, the direct approach of harming the forces included in their models, continues to be valuable. Estimates for the market perspective must be realistic. It is an obvious high difficult financial development, the future of new technology due to the data's inherent error, which is associated with the constant complexity of forces over time.

### **Declaration of Competing Interest**

We declare that we have no conflict of interest.

#### References

- [1] J. Shi, L. Cheng, Financial crisis dynamic prediction based on sliding window technology and mahalanobis-taguchi system, in: 2011 International Conference of Information Technology, Computer Engineering and Management Sciences, Nanjing, Jiangsu, 2011, pp. 65–68, https://doi.org/10.1109/ICM.2011.307.
- [2] Shaolin Lu, Enterprise financial cost management platform based on FPGA and neural network, Microprocess Microsyst (2020), 103318. ISSN 0141-9331, https ://doi.org/10.1016/j.micpro.2020.103318.
- [3] M.İ.Y. Kaya, M.E. Karsligil, Stock price prediction using financial news articles, in: 2010 2nd IEEE International Conference on Information and Financial Engineering, Chongqing, 2010, pp. 478–482, https://doi.org/10.1109/ ICIFE.2010.5609404.
- [4] B. Xinzhong, H. Guangshuo, A study of listed companies' financial distress prediction using rough set conditional entropy method, in: 2010 3rd International Conference on Information Management, Innovation Management and Industrial Engineering, Kunming, 2010, pp. 460–463, https://doi.org/10.1109/ ICIII.2010.117.
- [5] H. Yuzhu, L. Zengxin, H. Zaiqiang, Financial distress prediction model of small and medium-sized listed companies, in: 2011 International Conference on Information Management, Innovation Management and Industrial Engineering, Shenzhen, 2011, pp. 189–192, https://doi.org/10.1109/ICIII.2011.50.
- [6] M. Zhou, Short term prediction method of financial crisis based on artificial intelligence, in: 2020 International Conference on Intelligent Transportation, Big Data & Smart City (ICITBS), Vientiane, Laos, 2020, pp. 1026–1029, https://doi. org/10.1109/ICITBS49701.2020.00228.
- [7] Y. Li, Research on financial risk prediction and prevention countermeasures based on big data, in: 2019 11th International Conference on Measuring Technology and

Mechatronics Automation (ICMTMA), Qiqihar, China, 2019, pp. 564–567, https://doi.org/10.1109/ICMTMA.2019.00130.

- [8] L. Hengjun, Rough set neural network-based financial distress prediction, in: 2014 Sixth International Conference on Measuring Technology and Mechatronics Automation, Zhangjiajie, 2014, pp. 578–581, https://doi.org/10.1109/ ICMTMA.2014.141.
- [9] Y. Tian, W. Chen, S. Zhu, The coupling degree prediction between financial innovation process and innovation environment based on GM (1,1)-BPNN, in: 2014 Sixth International Conference on Intelligent Human-Machine Systems and Cybernetics, Hangzhou, 2014, pp. 257–260, https://doi.org/10.1109/ IHMSC.2014.70.
- [10] Y. Yang, C. Yang, Research on the application of GA improved neural network in the prediction of financial crisis, in: 2020 12th International Conference on Measuring Technology and Mechatronics Automation (ICMTMA), Phuket, Thailand, 2020, pp. 625–629, https://doi.org/10.1109/ ICMTMA50254.2020.00139.
- [11] Hong Liu, Zhi Liu, Research and application of combination prediction model for financial equipment sales, in: 2010 2nd International Conference on Industrial and Information Systems, Dalian, 2010, pp. 390–393, https://doi.org/10.1109/ INDUSIS.2010.5565830.
- [12] Jao-Hong Cheng, Li-Wei Lin, Liang-Chien Lee, Jing-Han Chang, How to reduce the false alarm rate beyond voting system for financial distress prediction, in: 2015 12th International Conference on Fuzzy Systems and Knowledge Discovery (FSKD), Zhangjiajie, 2015, pp. 892–897, https://doi.org/10.1109/FSKD.2015.7382061.
- [13] Li Yun-Fei, Chen Yan-mei, Wang Jun, The empirical research of listed company financial distress prediction based on financial information, in: 2011 2nd International Conference on Artificial Intelligence, Management Science and Electronic Commerce (AIMSEC), Dengleng, 2011, pp. 1659–1662, https://doi.org/ 10.1109/AIMSEC.2011.6010552.
- [14] C. Cheng, W. Xu, J. Wang, A comparison of ensemble methods in financial market prediction, in: 2012 Fifth International Joint Conference on Computational Sciences and Optimization, Harbin, 2012, pp. 755–759, https://doi.org/10.1109/ CSO.2012.171.
- [15] L. Li, H. Guo-hui, Grey assessment and prediction of the financial agglomeration degree in central five cities, in: Proceedings of 2013 IEEE International Conference on Grey Systems and Intelligent Services (GSIS), Macao, 2013, pp. 187–190, https://doi.org/10.1109/GSIS.2013.6714762.
- [16] J. Tang, A short-term prediction approach of financial crisis based on artificial intelligence classification, in: 2020 12th International Conference on Measuring Technology and Mechatronics Automation (ICMTMA), Phuket, Thailand, 2020, pp. 990–994, https://doi.org/10.1109/ICMTMA50254.2020.00214.
- [17] R.S.T. Lee, Chaotic type-2 transient-fuzzy deep neuro-oscillatory network (CT2TFDNN) for worldwide financial prediction, IEEE Trans. Fuzzy Syst. 28 (4) (April 2020) 731–745, https://doi.org/10.1109/TFUZZ.2019.2914642.
- [18] H.R. Putri, A. Dhini, Prediction of financial distress: analyzing the industry performance in stock exchange market using data mining, in: 2019 16th International Conference on Service Systems and Service Management (ICSSSM), Shenzhen, China, 2019, pp. 1–5, https://doi.org/10.1109/ICSSSM.2019.8887824.
- [19] N. Kanungsukkasem, T. Leelanupab, Financial latent dirichlet allocation (Finlda): feature extraction in text and data mining for financial time series prediction, IEEE Access 7 (2019) 71645–71664, https://doi.org/10.1109/ACCESS.2019.2919993.
- [20] L.orenzo Servadei, E.lena Zennaro, T.obias Fritz, K.eerthikumara Devarajegowda, W.olfgang Ecker, R.obert Wille, Using machine learning for predicting area and firmware metrics of hardware designs from abstract specifications, Microprocess Microsyst 71 (2019), 102853. ISSN 0141-9331.



Ping Huang, Doctor of economics, Lecturer, Graduated from Hunan University in 2017. She works in School of Economics and Trade of Hunan university. Her research interests include exchange rate and international trade, more than 4 papers published.